



Transforming diagnostic imaging

with Dedalus and the DeepUnity Suite



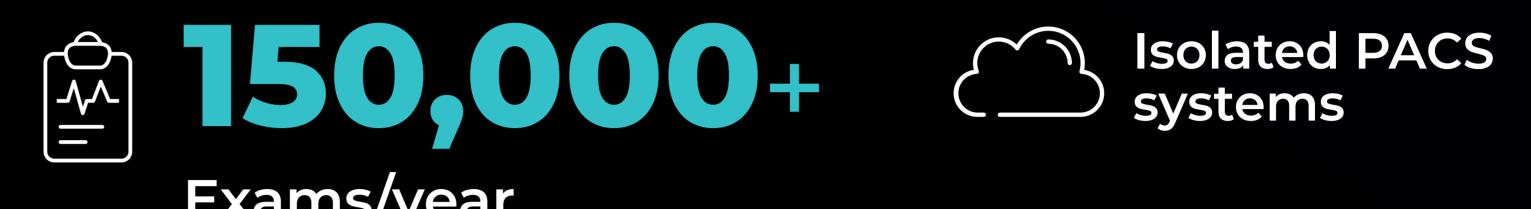
UKB, one of Germany's top hospitals, needed a unified archive to centralize medical imaging data across departments.

PP Data was scattered across CDs and

USB drives, difficult to access. "

- Arkadiusz Drag, Image Data

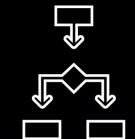
Management Lead



The

Exams/year

needed efficient management



Unstandardized workflows

NEED for

CHANGE



Difficult data e access

How DEDALUS DELIVERED

Integration

All specialties, including ophthalmology and dentistry



Universal Viewer DICOM and par DICOM

DICOM and non-DICOM data



Seamless Access

Imaging across all departments



- Heiko Niggemeier, Image Data Management Lead

KEY BENEFITS

- Integration across specialties
- Universal viewer for all formats
- Fast data access for patient care

We worked closely with medical teams to ensure faster access to images and reports. "

- Heiko Niggemeier

The IMPACT

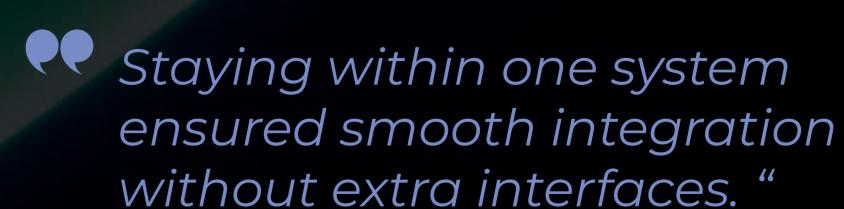


Seamless access across clinics

Faster collaboration between specialists

DEDALUS?

- Proven PACS solutions
- Integration with ORBIS (HIS) & HYDMedia (ECM)
- Support for DICOM & non-DICOM data



- Heiko Niggemeier, Image Data Management Lead

WANT TO KNOW MORE?

Connect with Dedalus at RSNA 2024!